

MERCEDES-BENZ STADIUM CONTENT CREATION GUIDE DISPLAY OVERVIEW

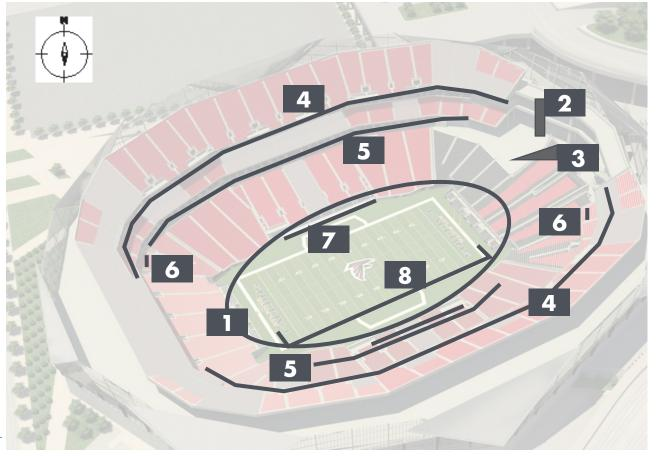
See the diagram below for **approximate** locations of each of the displays in the Mercedes-Benz Stadium. Click on any of the display names in the list or icon numbers on the map to take you to a page with additional information in regards to creating content for that display.

NOTE: An Adobe After Effects project template has been created for your assistance. The display numbers in the project reference the list below.

- 1) HALO DISPLAY @ 1
- 2) MEGA COLUMN DISPLAY @ 1
- 3) FEATHERWALL DISPLAY @ 1
- 4) UPPER BOWL FASCIAS @ 2
- 5) LOWER BOWL FASCIAS @ 2
- 6) CLOSED CAPTION BOARDS @ 2
- 7) FIELD LEVEL FASCIA @ 2
- 8) PITCH DISPLAY @ 1

The following diplays are not pictured:

- 9) N CLUB DISPLAY @ 2
- 10) S CLUB DISPLAY @ 1
- 11) HOME INTERVIEW ROOM DISPLAY @ 1



PLEASE NOTE:

- 1. Content specs and sizes are NOT final and may change during the intallation and troubleshooting of the displays & control systems.
- 2. All dimensions are listed as width x height.
- 3. Diagrams are approximately drawn to scale. Display placement may vary slightly.

MERCEDES-BENZ STADIUM CONTENT CREATION GUIDE

UPPER BOWL LEVEL FASCIAS - 15HD

All content created for these displays should be created based on the following information.

CONTENT SIZE	NOTES
•	Render the final file to 8592 x 144.
14,736 x 72 (736.8′ x 3.6′)	

This display is being controlled by Daktronics.

Upper Bowl Fascia - North (RENDERED FILE EXAMPLE)

Upper Bowl Fascia - North

Upper Bowl Fascia - South

LOWER BOWL FASCIA - NORTH & SOUTH - 15HD

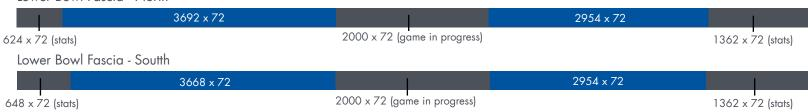
The actual pixel dimensions of both the North & South display are 10,632 x 72 (531.6' x 3.6').

The following is a list of the sizes that content should be created for based on the type of content.

DISPLAY ZONE	CONTENT SIZE	NOTES
360 Spectacular	10,632 x 72	
	1	Content should be designed with or without zoned area visible
Inner Bowl Feature	10,632 x 72	

This display is being controlled by Daktronics.

Lower Bowl Fascia - North



PLEASE NOTE:

- 1. Content specs and sizes are NOT final and may change during the intallation and troubleshooting of the displays & control systems.
- 2. All dimensions are listed as width x height.
- ${\it 3. Diagrams \ are \ approximately \ drawn \ to \ scale. \ Display \ placement \ may \ vary \ slightly.}$

CONTENT SPECIFICATIONS

COLOR MODE RGB

RESOLUTION 72 dpi

STATIC FILES PNG, BMP, GIF, JPG, TIF

ANIMATED FILES MP4 with H.264, AVI (Uncompressed)

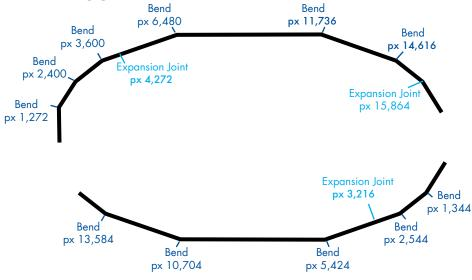
PIXEL ASPECT RATIO Square Pixels

FRAME RATE 30 fps

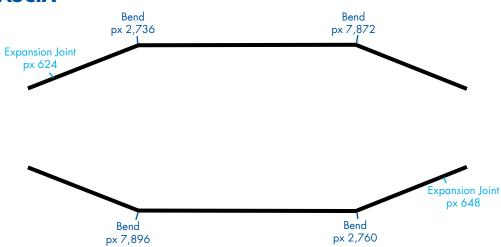
AUDIO AAC Audio, PCM (Uncompressed)

MERCEDES-BENZ STADIUM CONTENT CREATION GUIDE

UPPER BOWL LEVEL FASCIA



LOWER BOWL FASCIA



PLEASE NOTE:

- 1. Content specs and sizes are NOT final and may change during the intallation and troubleshooting of the displays & control systems.
- 2. All dimensions are listed as width x height.
- 3. Diagrams are approximately drawn to scale. Display placement may vary slightly.

MERCEDES-BENZ STADIUM CONTENT CREATION GUIDE

PITCH DISPLAY (UNITED ONLY) - 15HD

The following is a list of the sizes that content should be created for based on the type of content.

DISPLAY ZONE	CONTENT SIZE	NOTES
360 Spectacular	10,368 x 72 (518.4′ x 3.6′)	See placement of corners/bends in the
Commercial MOE	10,368 x 72 (518.4' x 3.6')	display below. Avoiding placing text or logos directly on these areas.

This display is being controlled by Daktronics.

CONTENT SPECIFICATIONS

COLOR MODE RGB

RESOLUTION 72 dpi

STATIC FILES PNG, BMP, GIF, JPG, TIF

ANIMATED FILES MP4 with H.264, AVI (Uncompressed)

PIXEL ASPECT RATIO Square Pixels

FRAME RATE 30 fps

AUDIO AAC Audio, PCM (Uncompressed)



PLEASE NOTE:

- 1. Content specs and sizes are NOT final and may change during the intallation and troubleshooting of the displays & control systems.
- 2. All dimensions are listed as width x height.
- 3. Diagrams are approximately drawn to scale. Display placement may vary slightly.